10 Modified Atmosphere Packaging

Michael Mullan and Derek McDowell

SECTION A: MAP GASES, PACKAGING MATERIALS AND EQUIPMENT

10.A1 INTRODUCTION

The normal gaseous composition of air is nitrogen (N_2) 78.08% (volume per volume will be used throughout this chapter), oxygen (O_2) 20.96% and carbon dioxide (CO_2) 0.03%, together with variable concentrations of water vapour and traces of inert or noble gases. Many foods spoil rapidly in air due to moisture loss or uptake, reaction with oxygen and the growth of aerobic micro-organisms, i.e. bacteria and moulds. Microbial growth results in changes in texture, colour, flavour and nutritional value of the food. These changes can render food unpalatable and potentially unsafe for human consumption. Storage of foods in a modified gaseous atmosphere can maintain quality and extend product shelf life, by slowing chemical and biochemical deteriorative reactions and by slowing (or in some instances preventing) the growth of spoilage organisms.

Modified atmosphere packaging (MAP) is defined as 'the packaging of a perishable product in an atmosphere that has been modified so that its composition is other than that of air' (Hintlian & Hotchkiss, 1986). Whereas controlled atmosphere storage (CAS) involves maintaining a fixed concentration of gases surrounding the product by careful monitoring and addition of gases; the gaseous composition of fresh MAP foods is constantly changing due to chemical reactions and microbial activity. Gas exchange between the pack head space and the external environment may also occur as a result of permeation across the package material.

Packing foods in a modified atmosphere can offer extended shelf life and improved product presentation in a convenient container, making the product more attractive to the retail customer. However, MAP cannot improve the quality of a poor quality food product. It is, therefore, essential that the food is of the highest quality prior to packing in order to optimise the benefits of modifying the pack atmosphere. Good hygiene practices and temperature control throughout the chill-chain for perishable products are required to maintain the quality benefits and extended shelf life of MAP foods.

10.A1.1 Historical development

The first commercial applications of the use of modified gas atmospheres were for CAS of fruits and vegetables. Fresh carcass meat was exported from New Zealand and Australia under CAS in the early 1930s. Early developments were generally for storage and transportation of bulk foods. Scientific investigations on the effect of gases on extending the shelf life of foods were conducted in 1930 on fresh meat. Killefer (1930) reported a doubling of the shelf life of refrigerated pork and lamb when these meats were stored in an atmosphere of 100% CO₂. The earliest published research on poultry products was conducted in the 1930s. Fresh poultry was stored in an atmosphere of 100% CO₂, which was found to considerably extend shelf life.

Ogilvy and Ayres (1951) conducted studies on the effect of enriched CO_2 atmospheres on the shelf life of chicken portions. They reported an increasing effect on the shelf life as the CO_2 concentration of the storage atmosphere increased up to 25% CO_2 .

Commercial retailing of fresh meat in MAP tray systems was introduced in the early 1970s. European meat processing and packaging developed during the 1980s with centralised production of MAP meat in consumer packs for distribution to retail outlets. In the past few years, there has been a considerable increase in the range of foods packed in modified atmospheres for retail sale including meat, poultry, fish, bacon, bread, cakes, crisps, cheese and salad vegetables. UK retail sales of products packed under MAP grew from approximately 2 billion packs in the mid-1990s to 2.8 billion packs in 1998. Carcass meat and cooked meat and meat products accounted for 29 and 15% of the total volume of MAP retail foods (Anon, 1999).

10.A2 GASEOUS ENVIRONMENT

10.A2.1 Gases used in MAP

The three main gases used in MAP in Europe are O₂, CO₂ and N₂; carbon monoxide (CO) is used widely in the United States of America (USA). The choice of gas is dependent upon the food product being packed. Used singly or in combination, these gases are used to balance safe shelf life extension with optimal organoleptic properties of the food. Noble or inert gases, such as argon, are in commercial use for products, such as coffee and snack products; however, the literature on their application and benefits is limited. Methylcyclopropene (CMC), an inhibitor of ethylene production, is also being included in some MAP of fruits. Experimental use of sulphur dioxide (SO₂) has also been reported.

10.A2.1.1 Carbon dioxide

Carbon dioxide (CO_2) is a colourless gas with a slight pungent odour at very high concentrations. It is an asphyxiant and slightly corrosive in the presence of moisture. CO_2 dissolves readily in water $(1.57 \text{ g/kg} \text{ at } 100 \text{ kPa}, 20^{\circ}\text{C})$ to produce carbonic acid (H_2CO_3) that increases the acidity of the solution and reduces the pH. This gas is also soluble in lipids and some other organic compounds. The solubility of CO_2 increases with decreasing temperature. For this reason, the antimicrobial activity of CO_2 is markedly greater at temperatures below 10°C than at 15°C or higher. This has significant implications for MAP of foods, as will be discussed later. The high solubility of CO_2 can result in pack collapse due to the reduction of headspace volume. In some MAP applications, pack collapse is favoured, for example in flow wrapped cheese for retail sale.

10.A2.1.2 Oxygen

Oxygen (O_2) is a colourless, odourless gas that is highly reactive and supports combustion. It has a low solubility in water $(0.040 \text{ g/kg} \text{ at } 100 \text{ kPa}, 20^{\circ}\text{C})$. Oxygen promotes several types of deteriorative reactions in foods including fat oxidation, browning reactions and pigment oxidation. Most of the common spoilage bacteria and fungi require O_2 for growth. Therefore, to increase the shelf life of foods, the pack atmosphere should contain a low concentration of residual O_2 . It should be noted that in some foods a low concentration of O_2 can result in quality and safety problems (e.g. unfavourable colour changes in red meat pigments, senescence in fruits and vegetables and growth of anaerobic food poisoning bacteria), and this must be taken into account when selecting the gaseous composition for a packaged food.

10.A2.1.3 Nitrogen

Nitrogen (N_2) is a relatively unreactive gas with no odour, taste or colour. It has a lower density than air, nonflammable and has a low solubility in water (0.018 g/kg at 100 kPa, 20°C) and other food constituents. Nitrogen does not support the growth of aerobic microbes, and therefore, inhibits the growth of aerobic spoilage but does not prevent the growth of anaerobic bacteria. The low solubility of N_2 in foods can be used to prevent pack collapse by including sufficient N_2 in the gas mix to balance the volume decrease due to CO_2 going into solution.

10.A2.1.4 Carbon monoxide

Carbon monoxide (CO) is a colourless, tasteless and odourless gas that is highly reactive and very flammable. It has a low solubility in water but is relatively soluble in some organic solvents. CO is a fungistatic gas and a component of wood smoke; hence, foods have been exposed to this gas for hundreds of years. It has been used in the United States since the 1970s for the shelf-life extension of lettuce and for the MAP of meat and fish since 2002 (Cornforth & Hunt, 2008).

10.A2.1.5 Noble gases

The noble gases including helium (He), argon (Ar), xenon (Xe) and neon (Ne) are inert. In combination with other MAP gases they have been found to have a beneficial effect on the shelf life of fresh, meat, ready meals, fresh fruit and vegetables.

10.A2.2 Effect of the gaseous environment on the activity of bacteria, yeasts and moulds

Foods can contain a wide range of micro-organisms including bacteria and their spores, yeasts, moulds, protozoa and viruses. While the packaging technologist will generally be concerned with preventing the growth of bacteria, yeasts and moulds in foods, one should be aware that certain pathogenic micro-organisms, while not growing in the food, may survive during the shelf-life period and have the potential, if present in the food, to cause food poisoning or disease in consumers. This section is concerned with the major microbial groups that can be controlled or affected by MAP.

Group	Spoilage organisms	Pathogens
Aerobes	Micrococcus sp. Moulds, e.g. Botrytis cinerea Pseudomonas sp	Bacillus cereus Yersinia enterocolitica Vibrio parahaemolyticus Camplobacter jejuni
Microaeophiles	Lactobacillus sp. Bacillus spp. Enterobacteriaceae	Listeria monocytogenes Aeromonas hydrophilia Escherichia coli
Facultative anaerobes	Brocothrix thermosphacta Shewanella putrefaciens Yeasts	Salmonella spp. Staphylococcus spp. Vibrio sp.
Anaerobes	Clostridium sporogenes Clostridium tyrobutyricum	Clostridium perfringens Clostridium botulinum

Table 10.1 Oxygen requirements of some microorganisms of relevance in modified atmosphere packaging.

10.A2.2.1 Effect of oxygen

Bacteria, yeasts and moulds have different respiratory and metabolic needs and can be grouped according to their O_2 needs (Table 10.1).

Aerobes. They require O_2 for growth and include the ubiquitous Gram-negative spoilage bacteria belonging to the *Pseudomonas* genus. This grouping also includes certain pathogenic bacteria such as *Vibrio parahaemolyticus*. Note that some other *Vibrio* species are classified as facultative aerobes.

Microaerophiles. They grow under low concentrations of O_2 . Thus, an environment low in O_2 may be selective for some important pathogens including $Camplobacter\ jejuni$ and $Listeria\ monocyocytogenes$. Some microaerophilic bacteria, e.g. Lactobacillus species, may also require increased levels of CO_2 under low oxygen conditions for optimum growth.

Facultative anaerobes. They generally grow better in O_2 but are also able to grow without it. These include various important genera from the Enterobacteriacaeae including pathogenic organisms, such as Escherichia coli, Salmonella and Shigella species; Staphylococcus aureus, Listeria monocytogenes; Brochothrix species; Vibrio species; fermentative yeasts and some Bacillus species. Aeromonas hydrophilia is a new and emerging pathogen that appears to be particularly associated with fish and fish products. Many strains are psychrotrophic and some may grow between 3 and 5° C.

Anaerobes. They are inhibited or killed by the presence of O_2 , e.g. the pathogenic bacterium Clostridium botulinum. The removal of O_2 , for example in vacuum packaging, will restrict the growth of aerobic spoilage and pathogenic bacteria and, therefore, extend shelf life. However, as indicated above, there are other micro-organisms including the pathogens E. coli and A. hydrophilia capable of growth under these conditions.

10.A2.2.2 Effect of carbon dioxide

The antibacterial properties of CO_2 have been known for some time (Valley & Rettger, 1927). More recent work has shown that CO_2 is effective against psychrotrophs (King & Nagel, 1975) and has potential for extending the shelf life of food stored at low temperatures.

There are several theories regarding the actual mechanism of CO₂ action. In general, CO₂ increases the lag phase and generation time of micro-organisms, and this effect, as would be

Inhibited by CO ₂	CO ₂ has little or no effect on growth	Growth is stimulated by CO ₂
Pseudonomas spp. Aeromonas spp. Bacillus spp. Moulds including Botrytis cinerea Enterobacteriaceae including E. coli Staphylococcus aureus Yersina enterocolitica	Enterococcus spp. Brochothrix spp. Lactobacillus spp. Clostridium spp. Listeria monocytogenes Aeromonas hydrophilia	Lactobacillus spp. Clostridium botulinuma ^a

Table 10.2 Sensitivity of micro-organisms relevant to modified atmosphere packaging to carbon dioxide.

expected, is enhanced at lower temperatures. There appears to be an array of antimicrobial mechanisms, including CO₂ lowering pH, inhibition of succinic oxidase at CO₂ concentrations greater than 10%, inhibition of certain decarboxylation enzymes and disruption of the cell membrane (Valley & Rettger, 1927; King & Nagel, 1975; Gill & Tan, 1979; Enfors & Molin, 1981). The area has also been reviewed by several workers including Daniels *et al.* (1985).

The sensitivity of selected spoilage and pathogenic bacteria to CO_2 is shown in Table 10.2. In general, the growth of Gram-negative bacteria is inhibited much more than that of Gram-positive bacteria. As indicated in Section 10.A2.1.1, the effects of CO_2 are markedly temperature dependent, and it is, therefore, imperative that the integrity of temperature control across the supply chain be maintained to protect the health of the consumer. Of some concern is the observation that germination of spores of *C. botulinum* may be stimulated by CO_2 (Eklund, 1982).

 CO_2 , particularly at low temperatures, is soluble in water and lipids, and adjustment for adsorption is required. A high concentration of CO_2 can lead to defects, e.g. increased drip in fresh meats, and to container collapse. The latter can occur where CO_2 is the major gas present, and where the gas goes into solution in the water and lipid phases of the product. To counteract this effect, an insoluble gas, such as nitrogen or an inert gas, e.g. argon may be added to the gas mix. When CO_2 is required to control the bacterial and mould growth, a minimum of 20% is generally used. Optimal levels appear to be in the region of 20–30%. However, concentrations of 100% CO_2 may be used in bulk packs of meat and poultry.

10.A2.2.3 Effect of nitrogen

Nitrogen is a relatively unreactive gas. It is used to displace air and, in particular, O_2 from MAP. Since air and consequently O_2 have been removed, growth of aerobic spoilage organisms is inhibited or stopped. It is also used to balance gas pressure inside packs, so as to prevent the collapse of packs containing high moisture and fat-containing foods, e.g. meat. Because of the solubility of CO_2 in water and fat, these foods tend to absorb CO_2 from the pack atmosphere. Inert gases function in a similar manner.

10.A2.3 Effect of the gaseous environment on the chemical biochemical and physical properties of foods

Food spoilage can also be caused by chemical and biochemical, including enzyme-catalysed, reactions in food. The packaging technologist should have an awareness of these effects and understand the extent to which modified atmospheres can mitigate them.

^aSpore germination by *C. botulinum* may be enhanced in a CO₂ enriched environment (Eklund, 1982).

Of the gases involved in MAP, O_2 , because of its reactivity, has been extensively studied. Because of the significance of O_2 , this section will largely be concerned with the influence of this gas. However, CO_2 , and to a lesser extent CO and ethylene (C_2H_4), have also been investigated. While reference to C_2H_4 is made in Section 10.B5 of this chapter, it is discussed in more detail in Chapter 9 of this book.

10.A2.3.1 Effect of oxygen

Apart from its effect on micro-organisms, O_2 can promote oxidation of lipids, influence the colour of some food pigments, contribute to enzymic browning and promote off-flavours in some foods. It is important to note that the inclusion of O_2 in a modified atmosphere environment has the potential to have positive and or negative effects on product quality. The resultant effect is largely product dependent.

Lipid oxidation

Lipid or fat oxidation is often called oxidative rancidity and is promoted by O_2 . Oxidative rancidity is a major cause of food spoilage. The reaction of O_2 with unsaturated fatty acids in fat-containing foods is a major cause of deterioration of fats or fat-containing foods. Oxidation of unsaturated fat is referred to as autoxidation, since the rate of oxidation increases as the reaction proceeds. Hydroperoxides are the predominant initial reaction products of fatty acids with oxygen. Subsequent reactions control both the rate of reaction and the nature of the products formed. Some of these products, such as acids and aldehydes, are largely responsible for the off-flavour and off-odour characteristics of rancid foods. Removal of O_2 and its replacement with O_2 or O_2 or mixtures thereof can inhibit the development of rancidity.

Pigment colour in meat

There are three major pigments in meat, oxymyoglobin, myoglobin and metmyoglobin. Consumers value the red colour (oxymyoglobin) of fresh meat as opposed to the purple colour of myoglobin. The colour cycle in fresh meat is reversible and dynamic, with the three pigments, oxymyoglobin (red), myoglobin (purple) and metmyoglobin (brown), being constantly formed and reformed. Brown metmyoglobin, the oxidised or ferric form of the pigment, cannot bind O_2 . The purple myoglobin, in the presence of O_2 , may be oxygenated to the bright red pigment oxymyoglobin, producing the familiar *bloom* of fresh meat, or it may be oxidised to metmyoglobin, producing the undesirable brown colour of less acceptable fresh meat. Whether the conversion of myoglobin to oxymyoglobin or metmyoglobin is favoured depends on O_2 concentration. Under low O_2 environments, the reduced myoglobin is oxidised to the undesirable brown metmyoglobin pigment. Conversely, high O_2 environments favour the formation of oxymyoglobin.

The red colour of raw cured meat products is due to nitrosylmyoglobin, which is formed by the reaction of myoglobin with nitric oxide (NO). During heating, red nitrosylmyoglobin is converted to pink denatured nitrosohemo-chrome. The red/pink colours of raw and cooked cured meat products are unstable in air and in the light.

Oxygen and light cause the dissociation of NO from the cured meat pigments, resulting in brown/grey discoloration. Hence, MAP under low O_2 levels, and in opaque packages, greatly improves the desirable red/pink colour stability of cured meat products. The use of in-pack O_2

scavenging systems can reduce and maintain residual oxygen at a level that further extends the shelf life of cured meat products. The application of O₂ scavenging technology in food packaging is discussed in Chapter 9.

Photo-oxidation of chlorophyll

The green colour of chlorophyll changes to brown/grey when oxidised to pheophytin. This is undesirable, e.g. green pasta changing in colour to brown/grey. The photo-oxidation of chlorophyll and loss of desirable green colour can be significantly reduced by MAP under low O_2 levels and in opaque packages.

Oxidative off-flavours

Oxidative off-flavours and off-odours can be caused by numerous oxidative reactions in food and drink products. Oxidative warmed-over flavour is a characteristic off-flavour primarily associated with cooked meats and poultry. Commercially, this affects mainly the chilled ready meals and other cook-chill products. In cooked meats and poultry held at chilled storage temperatures, this stale, oxidised flavour may become apparent within a short time.

Meats, fish, poultry, liquid food, beverage and dairy products, for example, are highly susceptible to oxidative processes, which can initiate a chain of reactions resulting in flavour impairment. This can occur relatively quickly. MAP under low O₂ levels can delay the onset of oxidative off-flavours.

10.A2.3.2 Effects of other MAP gases

Nitrogen is unreactive and has no direct effect on the chemical and biochemical properties of foods. Because of the high solubility of CO_2 and its reaction with water to form carbonic acid, there is potential for some adverse effects on particular foods. These are probably due to the production of localised areas of low pH on or near the food surface. These effects if they do occur, and there is debate whether they occur in practice, may result in the loss of *bloom* in some meats for example. The mechanism is likely to be associated with pH-induced protein changes including denaturation and other changes in conformation, resulting in atypical values for light absorption and reflection from the product surface. See also Section 10.B2 of this chapter.

CO can combine with myogloblin to form the bright red compound carboxymyoglobin that is similar in colour to oxymyogloblin. This compound is much more stable than oxymyogloblin and is one of the reasons why CO is toxic. Ironically, this is also one of the factors why this gas is used so extensively in fish, e.g. tuna and beef processing in the United States. CO also retards fat oxidation and the formation of metmyogloblin. For further discussion of meat pigments, refer to Section 10.B3 of this chapter.

The ability of CO to inhibit the browning of cut and physically damaged vegetable tissue has lead to its use in preventing browning in shredded lettuce in particular. Its fungistatic properties have also been employed to inhibit mould growth. Its antifungal properties are enhanced in low O_2 environments (Kader, 1983).

While CO as discussed is approved for use in MAP in the United States, its use in food preservation there is not universally accepted by consumers. Currently, CO is not approved for use in MAP in the European Union.

10.A2.4 Physical spoilage

Physical or physicochemical changes in food products can cause spoilage, thereby limiting the shelf life. For example, moisture loss in cut fresh vegetables causes wilting and reduction in textural crispness, moisture migration from the filling to the pastry of bakery products can cause a soggy/sticky consistency and syneresis of dairy products results in an undesirable and unsightly separated aqueous layer. Also, some food products are sensitive to chilled temperatures. For example, certain whole tropical fruits are susceptible to chilling injury when exposed to temperatures in the range 0–10°C. Chilling injury causes loss of quality through poor ripening, pitting of the epidermal cells, rotting and development of off-flavours. With the exception of preventing moisture loss and moisture uptake, MAP does not, generally, directly affect physical spoilage.

10.A3 PACKAGING MATERIALS

Selection of the most appropriate packaging materials is essential to maintaining the quality and safety of MAP foods. Flexible and semi-rigid plastics and plastic laminates are the most common packaging materials used for MAP foods. Plastic materials account for approximately one-third of the total materials demand for food packaging applications and their use is forecast to grow.

Relative ease of forming, light weight, good clarity, heat sealing and strength are some of the properties of plastics that make them suitable as food packaging materials. Advances in polymer processing have enabled the development of plastics that are better suited to particular food packaging applications. However, no single plastic possesses the properties that make it suited to all food packaging applications.

Plastic packaging materials may consist of a monolayer formed from a single plastic, but most, if not all, MAP films are multiplayer structures formed from several layers of different plastics. Using coextrusion, lamination or coating technologies, it is possible to combine different types of plastics to form films, semi-rigid sheets or rigid packs. By carefully selecting each component plastic, it is possible to design a material, which possesses the key properties of packaging importance to best match the requirements of the product/package system.

Plastic packaging for MAP applications is most commonly found in the form of flexible films for bags, pouches, pillow packs and top webs in sealed tray systems, or as rigid and semi-rigid structures for base trays, dishes, cups and tubs. Commonly used plastic flexible laminates are produced from polyethylene (PE), polypropylene (PP), polyamide (PA/nylons), polyethylene terephthalate (PET), polyvinyl chloride (PVC), polyvinylidene chloride (PVdC) and ethylene vinyl alcohol (EVOH). Rigid and semi-rigid structures are commonly produced from polypropylene, polyethylene terephthalate, unplasticised polyvinyl chloride and expanded polystyrene (PS).

10.A3.1 Main plastics used in MAP

The following section provides a brief overview of the commonly used plastics for MAP applications. More information on these including properties of packaging importance, definitions and terminology can be found in Chapter 7 (Plastics in Food Packaging).

10.A3.1.1 Ethylene vinyl alcohol (EVOH)

Polyvinyl alcohol (PVOH) is an excellent gas barrier provided it is dry. In the presence of moisture, PVOH absorbs water, causing the plastic to swell and become plasticised. In this condition, the gas barrier properties of PVOH are greatly reduced. In order to provide greater polymer stability for commercial use, PVOH is copolymerised with ethylene to produce EVOH. The gas barrier properties of EVOH are less than those of PVOH when dry, but EVOH is less sensitive to the presence of moisture, and therefore, it is widely used as a gas barrier layer in MAP applications. This material has good processing properties and is, therefore, suitable for conversion into plastic films and structures. EVOH is always found laminated as a thin film usually in the order of 5 μ m thickness, sandwiched between hydrophobic polymers, e.g. PE or PP, which protect the polymer from moisture. EVOH also possesses high mechanical strength, high resistance to oils and organic solvents and high thermal stability.

10.A3.1.2 Polyethylene (PE)

The polyethylenes are structurally the simplest group of synthetic polymers and the most commonly used plastic materials for packaging applications. There are several types of PE classified on the basis of density. All are composed of a carbon backbone with a degree of side chain branching that influences density. Low density polyethylene (LDPE) (density, 0.910–0.925 g/cm³), is generally used in film form whereas high density polyethylene (HDPE) (density, 0.940 g/cm³), is commonly used for rigid and semi-rigid structures. PEs are characterised as poor gas barriers, but their hydrophobic nature makes them very good barriers to water vapour. Therefore, by itself, PE cannot be used as a packaging material in MAP applications that require a high barrier to gases. PE melts at a relatively low temperature ranging from approximately 100-120°C (dependent on density and crystallinity). A less branched variant called linear low density polyethylene (LLDPE) that offers good heat sealing properties is used as a sealant layer on base trays and lidding films.

Modified PE-based materials that contain interchain ionic bonds are called ionomers. This group of plastics exhibit enhanced heat-sealing properties that enable them to seal more effectively through meat juices, fats and powders. Ionomers also form effective heat seals with aluminium. Surlyn[®] is Dupont's trade name for its range of ionomer materials. A copolymer of ethylene and vinyl acetate, ethylene vinylacetate (EVA), offers enhanced heat-sealing properties over LDPE and is found as a heat seal layer in some MAP applications.

10.A3.1.3 Polyamides (PA)

Polyamides comprise the group of plastics commonly referred to as nylons, which have widespread application in food packaging. Nylons generally have high tensile strength, good puncture and abrasion resistance and good gas barrier properties. Nylons are generally moisture sensitive, due to their hydrophilic nature, and will tend to absorb water from their environment. Moisture in the nylon structure interferes with interchain bonding and adversely affects their properties, including gas barrier. Under conditions of high relative humidity, the gas transmission rate of nylon films generally increases. However, there are commercial nylons that are less affected by moisture. Their relatively high strength and toughness make them ideal materials in vacuum pouches for fresh meat where hard bone ends could puncture other plastic materials. In this application, nylon is generally laminated to PE, which provides the heat-sealing properties.

10.A3.1.4 Polyethylene terephthalate (PET)

Polyethylene terephthalate is the most common polyester used in food packaging applications. PET is a good gas and water vapour barrier, is strong, offers good clarity and is temperature resistant. Crystalline PET (CPET) has poorer optical properties but improved heat resistance melting at temperatures in excess of 270°C. Flexible PET film is used for barrier pouches and top webs as a lidding material for tray packs. CPET is used for dual ovenable pre-formed base trays where its high temperature resistance makes it an ideal container for microwave and convection oven cooking of food.

10.A3.1.5 Polypropylene (PP)

Polypropylene is a versatile polymer that has applications in flexible, rigid and semi-rigid packaging structures. MAP applications are generally for rigid base trays. PP is a good water vapour barrier but a poor gas barrier. Increasing the thickness of the material compensates somewhat for the high gas transmission rate. PP melts at approximately 170°C. It can, therefore, be used as a container for microwaving low-fat food products. It should not be used for microwaving high-fat foods, where temperatures in excess of its melting point could be reached. Foamed PP have been used to provide the structural properties in laminates for MAP thermoformed base trays, where it is combined with an EVOH barrier and a PE heat-sealing layer.

10.A3.1.6 Polystyrene (PS)

Pure polystyrene is a stiff, brittle material and has limited use in MAP applications. Expanded PS (EPS), which is formed from low density blown particles, has been used for many years as a base tray for overwrapped fresh meat, fish and poultry products. Foamed PS has been used as a structural layer for preformed MAP base tray applications. The high gas permeability of foamed PS requires the material to be used in combination with a plastic, such as EVOH, which provides the required gas barrier properties.

10.A3.1.7 Polyvinyl chloride (PVC)

Polyvinyl chloride has a relatively low softening temperature and good processing properties and is, therefore, an ideal material for producing thermoformed packaging structures. Although a poor gas barrier in its plasticised form, unplasticised PVC has improved gas and water vapour barrier properties, which can at best be described as moderate. Oil and grease resistance are excellent, but PVC can be softened by certain organic solvents. Rigid PVC has very good optical properties and exhibits high gloss and a low haze value. It is a common structural material in MAP thermoformed base trays, where it is laminated to PE to provide the required heat-sealing properties.

10.A3.1.8 Polyvinylidene chloride (PVdC)

Polyvinylidene chloride (a copolymer of vinyl chloride and vinylidene chloride) possesses excellent gas, water vapour and odour barrier properties, with good resistance to oil, grease and organic solvents. Unlike EVOH, the gas barrier properties of PVdC are not significantly affected by the presence of moisture. PVdC effectively heat seals to itself and to other materials.

Material	Application	
UPVC/PE	Thermoformed base tray	
PET/PE	Thermoformed base tray	
XPP/EVOH/PE	Thermoformed base tray	
PS/EVOH/PE	Thermoformed base tray	
PET/EVOH/PE	Thermoformed base tray	
PVdC coated PP/PE antifog	Lidding film	
PVdC coated PET/PE antifog	Lidding film	
PA/PE	Lidding film	
PA/PE	Flow wrap film	
PA/ionomer	Flow wrap film	
PA/EVOH/PE	Flow wrap film	
PET	Pre formed base tray	
PP	Pre formed base tray	
UPVC/PE	Pre formed base tray	

Table 10.3 Typical plastic-based packaging structures for MAP applications.

Exhibiting high temperature resistance, PVdC is suitable for use in packs exposed to hot filling and sterilisation processes. Homopolymers and copolymers of PVdC are some of the best commercially available barrier materials for food packaging applications

The above provides a brief introduction to the main plastic materials used in MAP applications. These and other plastics are covered in more detail in Chapter 7. It should be noted that certain desired properties can be enhanced by further modification of the material. For example, coating a plastic with aluminium (metallisation) can improve the gas and vapour barrier properties and enhance the visual appearance of the material. PP is commonly metallised by passing the film through a *mist* of vapourised aluminium under vacuum. Similar treatments to improve gas and vapour barrier properties include application of a silicon oxide (SiO_x) coating (also referred to as glass coating) to PET film and a diamond-like-carbon (DLC) coating to PET. The former has been used for MAP lidding film with the advantages of providing excellent and stable barrier properties, which are less influenced by the effects of temperature and humidity. To date the main application of the latter has focused on non-MAPs applications, including a barrier coating on PET beverage bottles.

Examples of MAP plastic structures are shown in Table 10.3.

10.A3.2 Selection of plastic packaging materials

Several factors must be considered when selecting package materials for MAP applications.

10.A3.2.1 Food contact approval

Packaging materials in contact with food must not transfer components from the packaging to the food product in amounts that could harm the consumer. In Europe, all food contact packaging must comply with EC Directives, which are derived from the framework directive 89/109/EEC and which includes the plastics directive 90/128/EEC. Suppliers must provide evidence to demonstrate that migrant levels from plastics packaging into foods are below the recommended levels and that the plastic material is safe in its intended use.

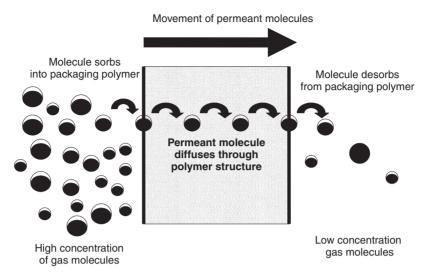


Fig. 10.1 Permeability model for gases and vapours permeating through a plastic packaging film.

10.A3.2.2 Gas and vapour barrier properties

Packaging materials for MAP must have the required degree of gas and vapour barrier for the particular food application. Whereas some materials, such as glass and metals (provided they are of sufficient thickness and possess no pores or other imperfections), are a total barrier to gases and vapours, plastic materials are permeable to varying degrees to gases and vapours. These molecules are transported across a plastic package material by a mass transfer process, called permeation. Permeation is defined as 'the diffusional molecular exchange of gases, vapours or liquid permeants across a plastic material which is devoid of imperfections such as cracks and perforations' (Hernandez, 1996). Essentially, the gas molecules sorb into one surface of the plastic, are transported through the material by a process of diffusion and desorb on the opposite surface. This process is shown diagrammatically in Fig. 10.1.

The driving force for gas permeation through a polymer film is the difference in gas concentration between each side of the film. A concentration gradient drives a flow of permeant molecules from the high concentration side to the low concentration side of the film. In MAP, a gas concentration gradient exists between the pack head space and the surrounding environment. In order to maintain the gas composition within the pack, the packaging material must be impermeable (a barrier) to gases.

Transmission rate is a measure of the gas or water vapour barrier of a packaging material. The transmission rate T is defined as the quantity Q of gas (or other permeant) passing through a material of area A in time t.

$$T = \frac{Q}{At}$$

Commonly used units for transmission rate are cm³/m² per day (for gases) and g/m² per day (for vapours including water vapour).

It is essential for packaging technologists to have details of the gas and vapour transmission rates for materials to be used for MAP. Such data should be available on the packaging

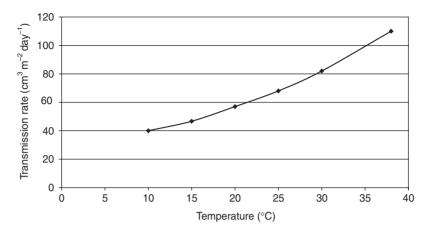


Fig. 10.2 The effect of temperature on the transmission rate of CO_2 in 25μ PET film measured at 0% RH and 100% CO_2 .

specification. The lower the transmission rate value, the better the gas barrier properties of the material. Temperature has an effect on the permeability of gases and vapours and, therefore, should be quoted with transmission rate values on packaging specifications. Increasing temperature increases gas transmission rate across all common plastic packaging materials. The effect of temperature on the CO₂ transmission rate for a PET film is shown in Fig. 10.2.

The driving force for gas transmission through a plastic film is the partial pressure difference of the gas between both sides of the material, and therefore, the gas concentration difference at the time of measurement should be quoted with the transmission rate value. Relative humidity (RH) is the driving force for water vapour transmission rate (WVTR), and therefore, WVTR values increase with increasing RH. Therefore, RH should always be quoted with WVTR values. RH can also influence the gas transmission rates of hydrophilic plastics and, therefore, should be quoted with gas transmission rate values (although generally gas transmission rates are measured at 0% RH). Gas transmission rates for some common food packaging plastics are summarised in Table 7.2.

Material thickness and gas concentration will affect the transmission rate. Therefore, the permeability coefficient, which compensates for material thickness and driving force, is used to compare gas barrier properties of different materials. The permeability coefficient P is defined as the quantity Q of gas under stated conditions permeating through a material of thickness l and area A, in time t, and under a partial pressure difference of Δ_p .

$$P = \frac{Ql}{At \, \Delta p}$$

The SI units for P are m³ m m⁻² s⁻¹ Pa⁻¹.

The barrier properties are primarily dependent on the type of plastic, the permeant gas or vapour and its partial pressure difference across the material and the temperature. As a general rule, the permeability of a synthetic polymer to CO_2 is approximately three to five times higher than the permeability to O_2 . No single commercially available plastic provides a total barrier to gases and vapours, and therefore, the materials are selected on the basis of product type, desired shelf life, gas composition, availability and cost.

10.A3.2.3 Optical properties

Good optical properties, such as high gloss and transparency, are essential for bag, pouch and top web materials to satisfy consumer demand for a clear view of the product. To provide attractive appearance and shelf impact, some base tray materials are available in various colours. This also enhances the visual appeal of the product against the tray and helps consumers to identify product ranges and brands on the supermarket shelf. PET, PP and EPS trays are supplied in a range of colours. PVC trays are generally used in their natural form to provide a transparent pack.

10.A3.2.4 Antifogging properties

Condensation (fogging) of water vapour on the inner surface of food packs can occur when the temperature of the pack environment is reduced, resulting in a temperature differential between the pack contents and the packaging material. Fogging of the inner surface of lidding film is a result of light scattering by the small droplets of condensed moisture that leads to poor product visibility and an aesthetically unpleasing appearance of the pack. This can be overcome by applying antifogging agents to the plastic heat-sealing layer, either as an internal additive or as an external coating. These chemicals decrease the surface energy of the packaging film that enables moisture to spread as a thin film across the under surface of the pack rather than collecting as visible droplets. Antifogging agents include fatty acid esters. Most lidding materials are available with antifog properties, and commonly treated plastics include LDPE, LLDPE, EVA and PET.

10.A3.2.5 Mechanical properties

Resistance to tearing and puncture and good machine handling characteristics are important in optimising the packaging operation and maintaining pack integrity during forming and subsequent handling and distribution. A further important characteristic of laminates and co-extruded films and sheets is the ability of layers to bond effectively together during the packaging operation and during subsequent storage and handling. Certain organic compounds may have an adverse effect on bond strength to the extent that weakened bonds can result in layers peeling apart.

10.A3.2.6 Heat-sealing properties

Effective heat seals are essential for maintaining the desired gas composition within the pack. The ability to form effective heat seals through contamination, such as meat juices, powders, fats and oils, is an advantage in many applications. Heat seal quality is dependent on many factors, including seal material, seal width and machine settings, such as temperature, pressure and dwell time.

10.44 MODIFIED PACKAGING ATMOSPHERE MACHINES

The function of MAP machines is to retain the product on a thermoformed or preformed base tray, or within a flexible pouch or bag, modify the atmosphere, apply a top web if required, seal

the pack and cut and remove waste trim to produce the final pack. Pack format, presentation, machine performance, versatility and pack costs are essential factors for the packer filler to consider before selecting a machine for a particular product application. The following section provides an overview of the types and operation of MAP machines.

10.A4.1 Chamber machines

For low production throughput, chamber machines are sufficient. These are generally used with pre-formed pouches, though tray machines are available. The filled pack is loaded into the machine, the chamber closes, a vacuum is pulled on the pack and back flushed with the modified atmosphere. Heated sealing bars seal the pack, the chamber opens, packs are removed and the cycle continues. These machines are generally labour-intensive and cheap, with a simple operation but are relatively slow. Some chamber machines can handle large packages and are suitable for bulk packs.

10.A4.2 Snorkel machines

Snorkel machines operate without a chamber and use pre-formed bags or pouches. The bags are filled and positioned in the machine. The snorkel is introduced into the bag, draws a vacuum and introduces the modified atmosphere. The snorkels withdraw and the bag is heat sealed. Bag in box bulk products and retail packs in large MAP master packs can be produced on these machines.

10.A4.3 Form-fill-seal machines

Form-fill-seal (FFS) machines form pouches from a continuous sheet of roll stock, or form flexible or semi-rigid tray systems comprising a thermoformed tray with a heat-sealed lid. FFS machines may be orientated in a vertical plane or a horizontal plane. Flow wrapping machines are available in both vertical and horizontal formats. The type of format is dependent on the nature of the food product being packed. FFS machines using pre-formed trays or producing thermoformed trays are almost exclusively horizontal machines. This section focuses on horizontal form-fill-seal MAP machines that are used extensively in the food industry.

Thermoformed form-fill-seal tray machines use rollstock film for base web and lidding material. Base film is carried through the machine by clamps, which attach onto the edge of the web and carry it through the forming, filling, evacuation, gas modification, sealing, cutting and discharge stages.

Base trays are produced by applying heat to the base roll stock, which when softened is immediately moulded into the desired shape and size. Forming of the heated, softened sheet can be achieved by applying a vacuum, air pressure, mechanical drawing or a combination of these processes. The softened heated film is normally drawn into the forming mould under the assistance of vacuum applied through evacuation holes located along the base edges and corners of the mould. This process produces a more defined and uniform tray shape. Where deep trays are required, a more uniform distribution of plastic can be achieved by pre-stretching the film, using mechanical devices (plugs) that prevent excessive thinning of the container walls at the base edges and corners.

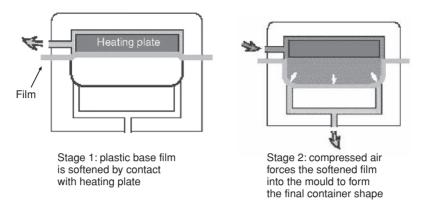


Fig. 10.3 Thermoformed base tray produced by negative forming method. (Courtesy of Multivac.)

The tooling for the moulds represents a significant initial capital cost of thermoformed form-fill-seal tray machines. Moulds are generally fabricated from either steel or aluminium, the latter being cheaper but less durable than the former. Inserts, called filler plates, can be placed on the base of the die to decrease the forming depth and, therefore, produce shallow trays. Roll stock for base tray and lidding is supplied in reels of film wound onto a core of standard diameter (usually 75 mm, 3", or 150 mm, 6") that matches the film unwind system on the thermoforming machine. Reel diameters are usually supplied from 300 to 1000 mm, in increments of 50 mm.

Thermoformed trays are produced by one of the following three methods.

10.A4.3.1 Negative forming

Negative forming is suitable for flexible films but has limitations with rigid materials, unless the cavity shape is shallow with well-rounded corners. It comprises a two-stage cycle:

- (i) Compressed air blows film up against a heating plate that softens the film.
- (ii) The softened film is blown down by compressed air through the heating plate into a mould (Fig. 10.3).

10.A4.3.2 Negative forming with plug assistance

Plug-assisted negative forming is used when deep or complex tray shapes are required. The plug prestretches the film to produce improved distribution of the softened plastic. This is essential to ensure tray corners have a sufficient thickness of material in order to prevent pinholes from forming or material becoming damaged during handling. This method can be used for flexible and rigid materials. It comprises a three-stage process:

- (i) Film is softened between heated plates. Pre-heating can occur in one or several stages.
- (ii) Plug descends and stretches the film.
- (iii) Final shaping stage occurs by compressed air that pushes the film into the mould (Fig. 10.4).

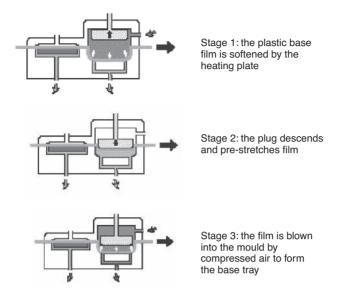


Fig. 10.4 Thermoformed base tray produced by the plug assisted negative forming method. (Courtesy of Multivac.)

10.A4.3.3 Positive forming with plug assistance

Plug-assisted positive forming is used for shaping rigid trays, where a more controlled distribution of film material is necessary to maintain the material thickness at the base and corners of the tray. It comprises three stages:

- (i) The film is heated between temperature-regulated plates.
- (ii) A vacuum produced at the base of the mould prestretches the film.
- (iii) The positive plug descends, and the film is blown up to it by compressed air. The plug forms the shape of the tray (Fig. 10.5).

Following the forming stage, the base tray advances to the filling station, where it is manually or automatically loaded with the food product. The pack then advances to the gassing station where the modified atmosphere is introduced and the top web is heat sealed to the base tray. The sealed trays are labelled, coded and separated as necessary.

10.A4.4 Preformed trays

The alternative to thermoforming the base tray is to use preformed trays. These are loaded manually or automatically by a tray denester into the machine infeed and pass through the filling, gas flushing and sealing stages as would a thermoformed base tray. Examples of preformed trays are shown in Fig. 10.6.

10.A4.4.1 Pre-formed trays versus thermoformed trays

Pre-formed trays have several advantages compared to thermoformed trays:

 pre-formed trays offer more flexibility in tray design. A greater range of intricately shaped pre-formed trays are available than is currently possible to produce on thermoform machines

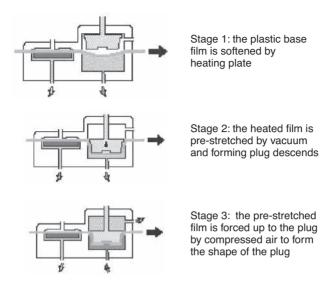


Fig. 10.5 Thermoformed tray produced by plug assisted positive forming. (Courtesy of Multivac.)

- pre-formed trays can offer enhanced appearance and presentation at point of sale
- a greater range of tray materials can be used for pre-formed tray manufacture than would be possible with thermoform machines
- trays of the same shape but different colour or depth can be handled with no changeover
- greater flexibility in tray loading is possible with pre-formed trays. This operation can take
 place before packing and in an area separate from the packing operation



Fig. 10.6 Examples of plastic pre-formed trays for MAP foods.

 generally, pre-formed trays require less downtime for changeover between different tray sizes compared to thermoform-fill-seal machines. A tooling set comprising the sealing die, frame carriages and cutting die has to be changed when a tray of different outer dimensions is used

Thermoformed trays have the main advantage of lower packaging material costs. It is estimated that tray pack savings of between 30 and 50% are achievable mainly because costs of the thermoforming process are carried by the packer filler rather than the tray supplier. Transportation and storage costs will be higher for pre-formed trays compared to the roll stock equivalent for thermoformed trays.

10.A4.5 Modification of the pack atmosphere

MAP machines use mainly one of two techniques to modify the pack atmosphere.

10.A4.5.1 Gas flushing

This method employs a continuous gas stream that flushes air out of the package prior to sealing. This method is less effective at flushing air out of the pack, and this results in residual oxygen levels of 2–5%. Gas flushing is, therefore, not suited for oxygen-sensitive food products. Generally, gas-flushing machines have a simple and rapid operation and, therefore, a high packing rate.

10.A4.5.2 Compensated vacuum gas flushing

This method uses a two-stage process:

- (i) The evacuation stage a vacuum is pulled on the pack to remove air.
 - Generally, it is not possible to achieve a full vacuum, since reduced pressures will cause water to boil, at which point the vacuum cannot be improved. The vacuum achieved is generally between 5 and 10 Torr (1 Torr = 1 mm Hg). As a general rule, the cooler and drier the food, the lower the achievable vacuum.
- (ii) Gas flushing stage the pack is flushed with the modified gas mix.
 - The evacuation of air from the pack results in lower residual oxygen levels than that achieved by gas flushing, and, therefore, this method is better suited to packing oxygensensitive products.

The two-stage process employed by the compensated vacuum method results in a lower packaging rate than that possible with gas flushing.

10.A4.6 Sealing

An effective heat seal is critical to maintaining the quality and safety of the packaged product. Film factors (thickness and surface treatments) and plastic composition (resin type, molecular weight distribution and presence of additives) will determine the machine settings for the sealing operation. The correct combination of time, temperature and pressure of the seal bars is necessary to produce a good seal. Insufficient dwell time or temperature can result in ineffective

seals that separate at the bond interface. Excessive dwell time or temperature can result in weakness adjacent to the seal area.

10.A4.7 Cutting

Packs are discharged as a continuous arrangement of filled and sealed packs from a thermoform-fill-seal machine, and, therefore, the final operation is to separate them into individual packs. This can be carried out by two methods – die cutting or a combination of longitudinal and transverse cutting.

Die cutting is achieved in one operation. A shaped blade is forced through the film that is clamped in place by a frame assembly. Transverse cutting separates packs into rows and is carried out by guillotines or punches that are driven through the film that is supported by anvils. This may be carried out in conjunction with longitudinal cutting where circular knives cut through the tray flanges parallel to the length of the film.

Regardless of the cutting method, it is important to ensure an even flange remains around the lip of the tray in order to maximise the seal strength. Offset cutting could leave one side of the tray with a thin flange that may open during handling and distribution. Waste trim is either wound onto spindles at the machine discharge or removed by suction into collection bins.

Figs 10.7, 10.8, 10.9, 10.10, and 10.11 show some of the above operations on Multivac thermoforming machines.

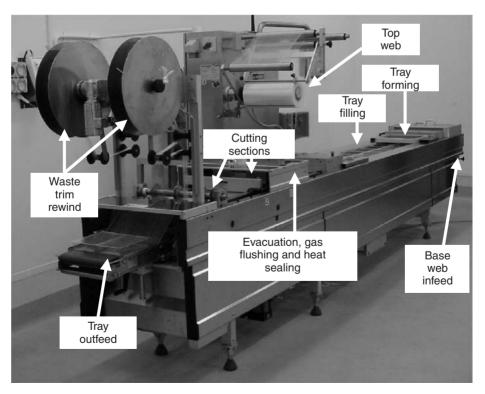


Fig. 10.7 Thermoform fill seal machine. (Courtesy of Multivac.)



Fig. 10.8 Lower web unwind and infeed section on thermoform fill seal machine. (Courtesy of Multivac.)

10.A4.8 Additional operations

Machines are generally integrated into production lines and combined with operations, such as automatic filling, top-web labelling, base-web labelling, registration of printed top web, over printing and pack collation and case loading.

10.A5 QUALITY ASSURANCE OF MAP

Examples of instruments used in quality assurance of MAP are discussed in this section. These are provided by way of example and are not intended to be recommendations by the authors.




Fig. 10.9 Base web thermoforming section on thermoform fill seal machine. (Courtesy of Multivac.)




Fig. 10.10 Top web heat sealing on thermoform fill seal machine. (Courtesy of Multivac.)




Fig. 10.11 Cutting section on thermoform fill seal machine. (Courtesy of Multivac.)

10.A5.1 Heat seal integrity

The majority of MAP form-fill-seal retail packs are heat sealed. The quality and safety of MAP food will be compromised if the seal integrity is lost during the required life of the pack. A breech of the heat seal will result in a rapid change in the modified atmosphere in the pack headspace. Therefore, the sealing operation constitutes a critical control point and must be monitored during production as part of the quality assurance procedure. It is of key importance that sealing bar temperature, pressure and dwell time are set according to machine manufacturer and packaging supplier specifications and conditions are monitored during machine operation.

Seal and pack integrity can be assessed by destructive or nondestructive tests. Destructive tests are based on immersing packs in water and checking for escaping gas bubbles from around the seal. Other test methods measure seal strength by pressurising packs using compressed air until the seal fails. Nondestructive tests are based on measuring changes in pressure generated by packs under vacuum in sealed chambers.

Some examples of seal integrity equipment are discussed below.

10.A5.1.1 Nondestructive tests

Ai Qualitech manufacture a range of vacuum leak testers (Q700 series) designed for use in production or laboratory environments for MAP tray packs, pouches and pillow packs. When the vacuum is pulled, the pack expands causing the top web to dome. A pressure sensor in contact with the top of the pack will detect pressure drop due to a leaking pack. Ease of use and objective and quantifiable measurement are possible benefits. The instrument can be supplied with pick and place equipment to enable on-line automatic operation. The instrument is capable of detecting holes of $10~\mu m$ or greater.

10.A5.1.2 Destructive tests

An example of equipment that measures the heat seal strength of complete packs is the LIPPKE 2500 SL Package Test System. The equipment can be used to measure seal rupture and also

pack atmosphere leakage through pinholes or faulty seals. In the leak test mode, the pack is pressurised to a predetermined maximum and internal pack pressure monitored. Leaks are evident as a decrease in pack pressure. In the seal strength mode, a linear pressure increase is applied internally in the package. The pressure achieved at burst indicates the strength of the seal. Needle probe minimum penetration is 1 mm, which makes this instrument suitable for most types of pack.

10.A5.2 Measurement of transmission rate and permeability in packaging films

Accurate determination of the O_2 , CO_2 and water vapour permeabilities of plastic-based packaging materials is important for MAP applications. Several methods exist for measuring transmission rate and permeability of gases and vapours across a packaging film. The most common test procedure is based on the isostatic method. In this method, both sides of the test film are maintained at the same total pressure but a constant partial pressure difference is maintained by passing test gas continuously on one side of the film while inert carrier gas continuously removes permeant from the other side of the film. This maintains a very low partial pressure of permeated test gas and establishes a constant gas concentration difference across the film. This is also referred to as the *concentration increase* method.

10.A5.2.1 Water vapour transmission rate and measurement

Water vapour transmission rate (WVTR) is defined as the time rate of water vapour flow, normal to the two surfaces, under steady state conditions through unit area of a test film. There are several methods for measuring WVTR and water vapour permeability. Earlier methods were based on ASTM E96: Standard Test Methods for Water Vapor Transmission of Materials. This gravimetric procedure measured the weight increase by a desiccant sealed in an aluminium cup by the test film, the apparatus being held in an environment of known and controlled temperature and RH. The weight increase of the dish occurs as a result of moisture uptake by the dessicant and is due to water permeating through the test film from the surrounding environment into the sealed cup. The corresponding water vapour transmission rate is calculated from the weight increase. For high barrier films the test can take several days, if not weeks.

In 1990, ASTM introduced a test standard (ASTM F 1249: Standard Test Method for Water Vapor Transmission Rate Through Plastic Film and Sheeting Using a Modulated Infrared Sensor) based on the isostatic method and employing solid state electronics with pulse-modulated infrared sensors that can detect water vapour from 1 part per million. MOCON (Modern Controls Inc.) supplies the Permatran-W 3/31, which measures WVTR based on this standard. Test temperatures can be controlled from 10° C to 40° C (\pm 0.5°C) and relative humidity can be controlled from 35 to 90% RH (\pm 3%). The instrument can test at 100% RH by inserting water saturated sponges in the test cell.

Water vapour permeating across the test film is transported by dry N_2 gas to an infrared detection system intended for operation over a 5° to 50° C temperature range. The infrared photodetector produces a low-level electrical signal in response to the change in transmitted infrared radiation. The amplifier produces a filtered DC signal in direct proportion to the water vapour in the test cell and, therefore, proportional to the water vapour transmission of the test

film. The WVTR of high barrier materials can be determined within two days. Test measurements are reported in the units g/m^2 per day.

10.A5.2.2 Measurement of oxygen transmission rate

Oxygen transmission rate is defined as the time rate of gaseous oxygen flow, normal to the two film surfaces, under steady-state conditions through a unit area of a test film material.

The MOCON Ox-Tran measures the transmission rate of O_2 across flat films by a method based on the isostatic test procedure. Permeated O_2 is carried by N_2 gas to a coulometric sensor, which provides parts per billion sensitivity to the test gas. Twin test cells are temperature and humidity controlled. The test cells can be fitted with an attachment that permits bottles, trays and cups to be tested.

Systech Instruments supply a range of gas permeation measuring instruments. The Systech 8700 Oxygen Permeation Analyser measures the transmission rate of O_2 gas through a range of container types, including bottles, trays and pouches. The multi-station instrument can simultaneously conduct up to eleven tests, with varying purge and cycle times. With the aid of an attachment, each test station can be modified to accommodate flat films. This permits calibration against a standard film of known O_2 transmission rate. The instrument tests in the ambient environment, or optionally in a climatic chamber, which permits control of temperature and humidity during the test cycle. Oxygen permeating through the pack is carried by N_2 carrier gas to a coulometric sensor. The instrument measures in the range 0.00004-2000 cc/package/day and the test times range from 3 to 12 hours depending on the barrier properties of the test material.

10.A5.2.3 Measurement of carbon dioxide transmission rate

The MOCON PERMATRAN C-IV is an instrument for measuring the rate at which gaseous CO₂ diffuses through a flat film. Test films are clamped in a diffusion cell and one half of the cell is flushed continuously with CO₂ gas. Permeated gas is carried to an infrared sensor where a response is generated proportional to the amount of carbon dioxide present.

In cases where the test film offers a very low barrier to CO₂, the test film may be mounted on an aluminium foil mask to reduce the test surface area from 50 to 5 cm².

10.A5.2.4 Measurement of gas transmission rate

The Versaperm MKVI Manometric Permeability Meter supplied by Versaperm Limited, measures the permeation of gases through flat films, and is designed to comply with BS ISO 151505-1 (Plastics - Film and Sheeting - Determination of gas transmission rate). The instrument comprises a temperature controlled test chamber that is equipped with three test cells. The principle employed is to evacuate both sides of the sample in a test cell to a low pressure (e.g. 10 mbar), seal off the chamber, then expose the test gas to one side of the film. The test gas diffuses through the sample film to the other side of the test cell, where it causes a measurable increase in pressure. The instrument uses accurate and sensitive gauges to measure pressure, from which the permeation rate of gas through the test material can be calculated. A key advantage of this technique is that the instrument is not dedicated to a specific gas, but may be used for a range of test gases including oxygen, carbon dioxide, nitrogen and argon. The speed of the test

is proportional to the permeability of the sample, but is generally significantly quicker than gas-specific techniques.

10.A5.3 Determination of headspace gas composition

10.A5.3.1 Oxygen and carbon dioxide determination

Oxygen promotes many food spoilage reactions as discussed in Section 10.A 2. Certain foods can be damaged by exposure to oxygen concentrations of 1–2%. The level of residual O_2 in the pack headspace is, therefore, of concern to food processors and forms part of the quality assurance procedures for the manufacture and packing of oxygen-sensitive products. Carbon dioxide gas provides an important antimicrobial function, and its presence in many MAP foods is essential to maintaining product shelf life by reducing the growth of psychrotrophic bacteria. There are many suppliers of laboratory and production headspace analysers for O_2 , CO_2 and O_2/CO_2 . An example of the type of equipment that measures the concentration of headspace O_2 and CO_2 is the MOCON PAC CHECK 302. This hand-held, portable instrument probes and samples headspace gases in MAP packs and is suitable for production and laboratory use, with a response time of approximately 7 seconds.

SECTION B: MAIN FOOD TYPES

10.B1 RAW RED MEAT

Microbial growth and oxidation of the red oxymyoglobin pigment are the main spoilage mechanisms that limit the shelf life of raw red meats. The packaging technologist in the EU has to maintain the desirable red colour of the oxymyoglobin pigment, by having an appropriate O_2 concentration in the pack atmosphere, and at the same time minimise the growth of aerobic micro-organisms. Technologists in the United States can also use CO to obtain a similar but more lasting effect. Highly pigmented red meats, such as venison and wild boar, require higher concentrations of O_2 .

Aerobic spoilage bacteria, such as *Pseudomonas* species, normally constitute the major flora on red meats. Since these bacteria are inhibited by CO₂, it is possible to achieve both red colour stability and microbial inhibition by using gas mixtures containing 20–30% CO₂ and 70–80% O₂. These mixtures can extend the chilled shelf life of red meats from 2–4 days to 5–8 days. A gas/product ratio of 2:1 is recommended.

Red meats provide an ideal medium for the growth of a wide range of spoilage and food poisoning micro-organisms including *E. coli*. Because raw red meats are cooked before consumption, the risk of food poisoning can be greatly reduced by proper cooking. The maintenance of recommended chilled temperatures and good hygiene and handling practices throughout the butchery, MAP, distribution and retailing chain is of critical importance in ensuring both the safety and extended shelf life of red meat products.

10.B2 RAW POULTRY

Microbial growth, particularly growth of *Pseudomonas* and *Achromobacter* species, is the major factor limiting the shelf life of raw poultry. These Gram-negative aerobic spoilage bacteria are

effectively inhibited by CO_2 . Consequently, the inclusion of CO_2 in MAP at a concentration in excess of 20% can significantly extend the shelf life of raw poultry products. CO_2 concentrations higher than 35% in the gas mixture of retail packs are not recommended because of the risks of pack collapse and excessive drip. Nitrogen is used as an inert filler gas, and a gas/product ratio of 2:1 is recommended. Since pack collapse is not a problem for bulk MAP master packs, gas atmospheres of 100% CO_2 are frequently used.

Since poultry meat provides a good medium for the growth of pathogenic micro-organisms, including some that are not inhibited by CO₂, it is critical that recommended chilled temperatures and good hygiene and handling practices throughout the supply chain are adhered to and that products are properly cooked prior to consumption.

Early research into gas mixes for MAP of poultry meat reported discolouration of the meat at CO_2 concentrations higher than 25%. Even at 15%, the authors sometimes observed a loss of bloom (Ogilvy & Ayres, 1951). This research is at variance with the lack of problems reported from the commercial use of relatively high levels of CO_2 with meat products, with up to 100% in some products. Gas compositions of 25–50% CO_2 and 50–75% N_2 are used routinely. It would appear that the problems that have been occasionally encountered with high levels of CO_2 , e.g. development of greyish tinges on meat, may simply be due to high residual levels of CO_2 rather than the concentration of CO_2 (Gill, 1990).

It is recommended that research into the optimal gas composition and package type and size should be conducted for individual food products. Furthermore, headspace gas composition will change during storage due to microbial respiration and gas exchange between the pack headspace and the environment. Therefore, processors should conduct trials to determine the extent to which gas composition changes through the shelf life of the product. The ratio of headspace pack volume to food product volume is also important, as is the types and thickness of the package material and the package design. Shelf-life evaluations must reflect the conditions from manufacture to consumption of the product. It may also be necessary to consider the effect of pack opening on the subsequent shelf life of the product.

10.B3 COOKED, CURED AND PROCESSED MEAT PRODUCTS

The principal spoilage mechanisms that limit the shelf life of cooked, cured and processed meat products are microbial growth, colour change and oxidative rancidity. For cooked meat products, the heating process should kill vegetative bacterial cells, inactivate degradative enzymes and fix the colour. Consequently, spoilage of cooked meat products is primarily due to post-process contamination by micro-organisms, as a result of poor hygiene and handling practices. The colour of cooked meats is susceptible to oxidation, and it is important to have only low levels of residual O₂ in packs. MAP using CO₂/N₂ mixes (gas compositions of 25–50% CO₂ and 50–75% N₂) along with a gas/product ratio of 2:1 is widely used to maximise the shelf life and inhibit the development of oxidative off-flavours and rancidity. Raw cured meat products, e.g. bacon, owe their characteristic pink reddish colour to nitrosylmyoglobin. This pigment is more stable than oxymyoglobin and is unaffected by high levels of CO₂ but is slowly converted to brown metmyoglobin in air. During cooking, nitrosylmyoglobin is converted to pink denatured nitrosohemo-chrome pigments that are unstable in air.

Processed meat products, such as sausages, frankfurters and beef burgers generally contain sodium metabisulphite, which is an effective preservative against a wide range of spoilage micro-organisms and pathogens. Cooked, cured and processed meat products containing high levels of unsaturated fat are liable to be spoiled by oxidative rancidity, but MAP with CO_2/N_2 mixtures is effective at inhibiting this undesirable reaction.

Potential food poisoning hazards are primarily due to microbial contamination or growth resulting from post-cooking, curing or processing contamination. These can be minimised by using recommended chilled temperatures, good hygiene and handling practices. The low water activity (a_w) and addition of nitrite in cooked, cured and processed meat products inhibit the growth of many food poisoning bacteria, particularly C. botulinum. This inhibition may be compromised in products formulated with lower concentrations of chemical preservatives than those used in traditional foods. The potential effects of any changes in product formulation on the growth and survival of pathogens should always be considered. Cooked meats stored without any added preservatives will be at risk from growth of C. botulinum under anaerobic MAP conditions, particularly when held at elevated storage temperatures. It should be noted that many sliced, cooked, cured and processed meat products are vacuum packed for retail sale. However, the shelf life of such products in MAP is similar to that achieved in vacuum packs, and additionally, MAP allows for easier separation of meat slices.

10.B4 FISH AND FISH PRODUCTS

There has been a very significant increase in the sale of MAP fish products in Europe and particularly in the United Kingdom. Nevertheless, packaging technologists should be aware of a major concern limiting the development of MAP, namely the growth of *C. botulinum*. There is also debate about the cost benefits of MAP, since in some applications only relatively small increases in safe shelf life have been reported. Spoilage of fish results in the production of low molecular weight volatile compounds; therefore, packaging technologists need to consider the odour barrier properties of packaging films and select appropriate high-barrier materials for packaging strong flavoured fresh, smoked and brined fish and fish products.

Spoilage of fish and shellfish results from changes caused by three major mechanisms: (i) the breakdown of tissue by the fish's own enzymes (autolysis of cells), (ii) growth of microorganisms, and (iii) oxidative reactions. MAP can be used to control mechanisms (ii) and (iii) but has no direct effect on autolysis. Because autolysis is the major cause of spoilage of fish and shellfish stored at temperatures close to 0°C compared with the activities of bacteria, this may explain the reduction in benefits achieved from MAP of fish compared to other flesh products. MAP, while potentially inhibiting oxidative reactions, may be more effective at inhibiting microbial growth.

Oxidative reactions are much more important as shelf life limiters in fish compared with other flesh meat, because seafood has a higher content of polyunsaturated lipids. Storage temperature has a major effect on fat oxidation that occurs even at frozen temperatures. Note that salt addition can accelerate oxidative processes.

Generally, the major spoilage bacteria found on processed fish are aerobes including *Pseudomonas*, *Moraxella*, *Acinetobacter*, *Flavobacterium* and *Cytophaga* species. There are several micro-organisms that are of particular importance when dealing with MAP fish products, these include *C. botulinum*. Use of CO₂ can effectively inhibit the growth of some of these species, see Table 10.2. The aerobic spoilage organisms tend to be replaced by slower growing, and less odour producing, bacteria, particularly lactic acid bacteria, such as lactobacilli, during storage.

Because fish and shellfish contain much lower concentrations of myoglobin, the oxidation status of this pigment is generally less important than that in other meats. Consequently, there

is potential to use higher levels of CO_2 , e.g. 40%. Because of the high moisture content and the lipid content of some species, N_2 is used to prevent pack collapse. CO is used extensively in the MAP of tuna in the US.

One of the concerns about MAP of fish is that removal of O_2 and its replacement by either N_2 or N_2/CO_2 results in anaerobic conditions that are conducive to the growth of protease-negative strains of C. botulinum. Because these bacteria can grow at temperatures as low as 3°C and do not significantly alter the sensory properties of the fish, there is the potential for food poisoning that can lead to fatalities. While there is no evidence that CO_2 promotes the growth of psychotropic strains of C. botulinum, there are, as discussed previously, some concerns about CO_2 promoting the germination of spores of this organism.

Considerable research has been undertaken to assess, and to control, the risks associated with the growth of *C. botulinum* in MAP of fish and other products. The Advisory Committee on the Microbiological Safety of Food (ACMSF) (Anon, 1992) have recommended controlling factors that should be used singly or in combination to prevent the growth of, and toxin production in prepared chilled food by, psychotropic *C. botulinum*. As far as MAP of raw fish products is concerned, risk can be effectively eliminated if storage temperature is held at 3°C or below and if the shelf life is limited to no more than 10 days.

Some fish processors include O_2 in their MAP to further reduce the risk of growth of clostridia. Gas mixtures of 30% O_2 , 40% CO_2 and 30% N_2 are used for white non-processed fish, i.e. nonfatty fish. While this will increase the shelf life of some fish and fish products, it would not significantly enhance the shelf life of oily or fatty fish. High, 40%, CO_2 mixes along with 60% N_2 are generally used for smoked and fatty fish. Because of the risks already discussed, it would appear reasonable to aim for a target shelf life of 10–14 days at 3°C.

10.B5 FRUITS AND VEGETABLES

Consumers now expect fresh fruit and vegetable produce throughout the year. MAP has the potential to extend the safe shelf life of many fruits and vegetables. Packaging fresh and unprocessed fruits and vegetables poses many challenges for packaging technologists. As with all products, it is essential to work with the highest quality raw materials, and this is especially true for this product group, often referred to as *fresh produce*. The quality of fresh produce is markedly dependent on growing conditions, minimising bruising and other damage during harvesting and processing, adherence to good hygienic practices, controlling humidity to prevent desiccation while avoiding condensation to prevent mould growth, and maintaining optimum storage temperatures. Unlike other chilled perishable foods, fresh produce continues to respire after harvesting. The products of aerobic respiration include CO₂ and water vapour. In addition, respiring fruits and vegetables produce C₂H₄ that promotes ripening and softening of tissues. The latter if not controlled will limit shelf life.

Respiration is affected by the intrinsic properties of fresh produce as well as various extrinsic factors, including ambient temperature. It is accepted that the potential shelf life of packed produce is inversely proportional to respiration rate. Respiration rate increases by a factor of 3-4 for every 10° C increase in temperature. Hence, the goal of MAP for fruits and vegetables is to reduce respiration to extend shelf life while maintaining quality. Respiration can be reduced by lowering the temperature, lowering the O_2 concentration, increasing the O_2 concentration and by the combined use of O_2 depletion and O_2 enhancement of pack atmospheres. If the O_2 concentration is reduced beyond a critical concentration, which is dependent on the species

and cultivar, then anaerobic respiration will be initiated. The products of anaerobic respiration include ethanol, acetaldehyde and organic acids. Anaerobic respiration, or anaerobiosis, is usually associated with undesirable odours and flavours and a marked deterioration in product quality. While increasing the $\rm CO_2$ concentration will also inhibit respiration, high concentrations may cause damage in some species and cultivars.

Reducing O_2 concentrations below 5% will slow the respiration rate of many fruits and vegetables. Kader *et al.* (1989) have tabulated the minimum O_2 concentration tolerated by a range of fresh produce; while some cultivars of apples and pears can tolerate O_2 concentrations as low as 0.5%, potatoes undergo anaerobic respiration at around 5% O_2 . In general, O_2 concentrations below about 3% can induce anaerobic respiration in many species of fresh produce.

Elevated CO_2 can also inhibit respiration. If the gas concentration is too high, then anaerobic respiration is induced with consequent quality problems. CO_2 sensitivity is both species and cultivar dependant; strawberries are able to tolerate 15% CO_2 whereas celery is stressed by CO_2 concentrations above 2% (Kader *et al.*, 1989). The tolerance of strawberries to CO_2 can be used to inhibit the growth of the mould *Botrytis cinerea*.

The use of low concentrations of O_2 and elevated levels of CO_2 can have a synergistic effect on slowing down respiration and, indirectly, ripening. While the mechanisms whereby MAP can extend the shelf life of fresh produce are not fully understood, it is known that the low O_2 /high CO_2 conditions reduce the conversion of chlorophyll to pheophytin, decrease the sensitivity of plant tissue to C_2H_4 , inhibit the synthesis of carotenoids, reduce oxidative browning and discolouration and inhibit the growth of microorganisms. These mechanisms are all temperature dependent. The effects of MAP on the physiology of fruits and vegetables have been the subject of extensive research by many groups and have been well reviewed, e.g. Kader (1986).

Packaging technologists should be aware of several major pathogens as far as MAP fresh produce is concerned, in particular, L. monocytogenes and C. botulinum. As previously discussed, L. monocytogenes can grow under reduced O_2 levels and is not markedly inhibited by CO_2 . This combined with its ability to grow at temperatures close to 0° C helps explain the concern.

The use of MAP atmospheres containing low concentrations of O_2 and elevated CO_2 concentrations may permit the growth of psychotropic protease-negative strains of C. botulinum. However, provided packs are stored at $3^{\circ}C$ or below for not more than 10 days, there is unlikely to be a problem with clostridia. Temperature control is critical, since temperature abuse could lead to pack contents becoming toxic.

The environment in which fruits and vegetables are grown may harbour pathogens including Salmonella species, enterotoxigenic $E.\ coli$ and viruses. While these micro-organisms may not grow in MAP packs, particularly if the storage temperature is maintained around 3°C, they may survive throughout storage and could cause food poisoning through cross-contamination in the home or due to the consumption of raw or under-processed product. Hygienic preparation, sanitation in chilled-chlorinated water, rinsing and dewatering prior to MAP are now considered as essential treatments to fruits and vegetables prior to packaging to ensure low microbial counts and assure safety. Since there is a risk of anaerobic pathogens, such as $C.\ botulinum$, growing in MAP packs, a minimum level of O_2 (e.g. 2-3%) is usually recommended to ensure that potentially hazardous conditions are not created.

Equilibrium MAP (refer to Chapter 2) has been used for fresh produce. Essentially, this involves using knowledge of the permeability characteristics of particular packaging films, along with the respiration characteristics of the product to balance the gas transfer rates of O₂ and CO₂ through the package with the respiration rate of the particular product.

Increasingly, gas packing fresh produce along with CO₂/O₂/N₂ gas mixtures is being used. This approach may have benefit in reducing enzymic browning reactions before a passively generated equilibrium modified atmosphere has been established.

The ability of CO to inhibit the brown discoloration of cut surfaces and mechanically damaged vegetable tissue has been mentioned previously. CO at 2–3% of modified atmospheres has been used in commercial shipments of lettuce since the 1970s in the United States (Kader, 1983).

10.B6 DAIRY PRODUCTS

MAP has the potential to increase the shelf life of a number of dairy products. These include fat-filled milk powders, cheeses and fat spreads. In general, these products spoil due to the development of oxidative rancidity in the case of powders and/or the growth of micro-organisms, particularly yeasts and moulds, in the case of cheese.

Whole milk powder is particularly susceptible to the development of off-flavours due to fat oxidation. Commercially, the air is removed under vacuum and replaced with $100\%~N_2$ or N_2/CO_2 mixes and the powder is hermetically sealed in metal cans. Due to the spray drying process, air tends to be absorbed inside the powder particles and will diffuse into the container over time. This typically will raise the residual headspace O_2 content to 1-5% or higher (Evans, Mullan and Pearce, unpublished results). Because some markets require product with low levels of residual O_2 (<1%), some manufacturers repack the cans after ten days of storage. Obviously, this is both expensive and inconvenient. We have found that use of N_2/CO_2 mixes (Evans, Mullan and Pearce, unpublished results) can be helpful. Use of O_2 scavenging may also be useful. Refer to Chapter 9 for a more detailed discussion of O_2 scavengers.

English territorial cheeses, e.g. Cheddar, have traditionally been vacuum packed. Increasingly MAP is being used with high CO_2 concentration gas mixes. This has the advantage of obtaining a low residual O_2 content and a tight pack due to the CO_2 going into solution. It is important to balance this process using the correct N_2 level in the gas mix so as to avoid excessive pressure being put on the pack seal.

Use of N_2/CO_2 atmospheres have significant potential for extending the shelf life of cottage cheese. The cottage cheese is a high-moisture, low-fat product that is susceptible to a number of spoilage organisms including *Pseudomonas* spp. Use of gas mixtures containing 40% CO_2 balanced with 60% N_2 can increase the shelf life significantly.

REFERENCES

Anon (1992) Advisory Committee on the Microbiological Safety of Food. Report on Vacuum Packaging and Associated Processes. HMSO, London, ISBN 0-11-321558-4.

Anon (1999) MSI Data Report: Modified Atmosphere Packaging. MSI, UK.

Cornforth, D.P. and Hunt, M.C. (2008) Low-oxygen packaging of fresh meat with carbon monoxide: meat quality, microbiology, and safety. *The American Meat Science Association White Paper Series*. (2), 1–10.

Daniels, J.A., Krishnamurthi, R. and Rizvi, S.S.H. (1985) A review of effects of carbon dioxide on microbial growth and food quality. *Journal of Food Protection* 48, 532.

Eklund, M.W. (1982) Significance of *Clostridium botulinum* in fishery products preserved short of sterilisation. *Food Technology* 115, 107–112.

Enfors, S. and Molin, G. (1981) The influence of temperature on the growth inhibitory effect of CO₂ on *Pseudomonas fragii* and *Bacillus cereus. Canadian Journal of Microbiology* 27, 15.

Gill, C.O. (1990) Controlled atmosphere packing of chilled meat. Food Control 1, 74–79.

- Gill, C.O. and Tan, K.H. (1979) Effect of CO₂ on growth of *Pseudomonas fluorescens*. Applied and Environmental Microbiology 38, 237.
- Hernandez, R.H. (1996) Plastics in packaging, in *Handbook of Plastics, Elastomers, and Composites*, Harper, C.A. (ed.), 3rd edn. McGraw-Hill, New York.
- Hintlian, C.B. and Hotchkiss, J.H. (1986) The safety of modified atmosphere packaging: a review. Food Technology 40(12), 70–76.
- Kader, A.A. (1983) Physiological and biochemical effects of carbon monoxide added to controlled atmospheres on fruits. Acta Horticulturae 138, 221.
- Kader, A.A. (1986) Biochemical and physiological basis for effects of controlled and modified atmospheres on fruits and vegetables. *Food Technology* 40(5), 99–100, 102–104.
- Kader, A.A., Zagory, D. and Kerbel, E.L. (1989) Modified atmosphere packaging of fruits and vegetables. CRC Critical Reviews of Food Science and Nutrition 28(1), 1–30.
- Killefer, D.H. (1930) Carbon dioxide preservation of meat and fish. *Industry Engineering Chemistry* 22, 140–143.
 King, A.D. and Nagel, C.W. (1975) Influence of carbon dioxide up on the metabolism of *Pseudomonas aeruginosa*. *Journal of Food Science* 40, 362.
- Ogilvy, W.S. and Ayres, J.C. (1951) Post-mortem changes in meats II. The effect of atmospheres containing carbon dioxide in prolonging the storage of cut-up chicken. *Food Technology* 5, 97–102.
- Valley, G. and Rettger, L.F. (1927) The influence of carbon dioxide on bacteria. *Journal of Bacteriology* 14, 101–113.